2020 ANNUAL ACCIDENTAL OVERDOSE FATALITY REPORT

JAN 1 - DEC 31, 2020



Created with data from ODH Vital Statistics pulled 7/13/2021. Data is considered preliminary and may change as coroners have 6 months to complete reports.

DELAWARE COUNTY RESIDENT DEATHS

30 TOTAL DEATHS 19 Men



AGE RANGE

22-68 YEARS Average Age:

39

RACE

28 White

2 African American

EDUCATION ATTAINMENT

- 3 9-12 Grade, No diploma
- 20 High School graduate, GED
- 3 Some college, no degree
- 3 Bachelor's Degree
- 1 Doctorate/Professional Degree

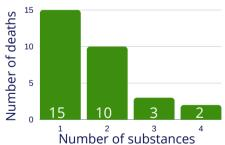
PLACE OF DEATH



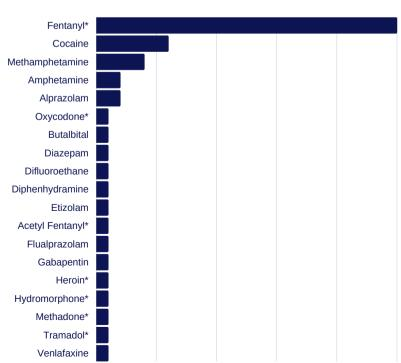
MARITAL STATUS

6 Married
7 Divorced
17 Single, never married

NUMBER OF SUBSTANCES INVOLVED IN FATAL OD



SUBSTANCES FOUND MOST FREQUENTLY IN THOSE THAT DIED OF AN OVERDOSE *Opioid



10

15

20

25

0

NUMBER OF RESIDENT DEATHS DUE TO OD

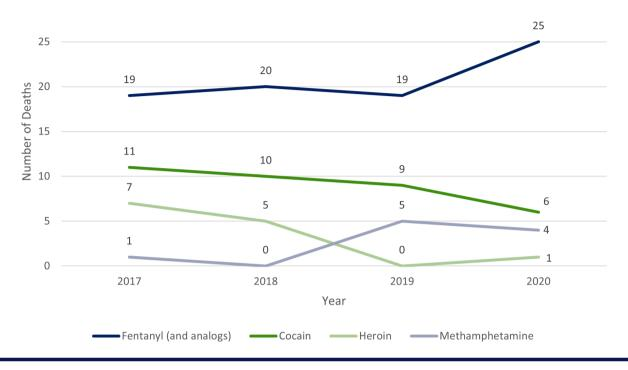


15/30 had more than one drug in their system

29/30 deaths involved an opiate

25/30 deaths involved fentanyl

NUMBER OF RESIDENT DEATHS INVOLVING SELECT SUBSTANCES



PLACES OF OVERDOSE

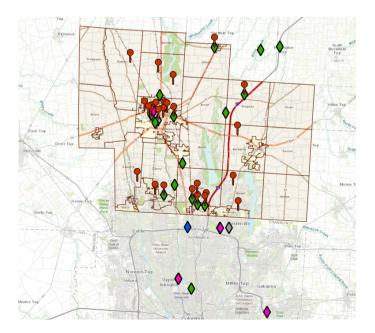
RESIDENCE INCLUDES: DECEDENT'S HOME, FRIEND'S HOME, HOUSE/APARTMENT











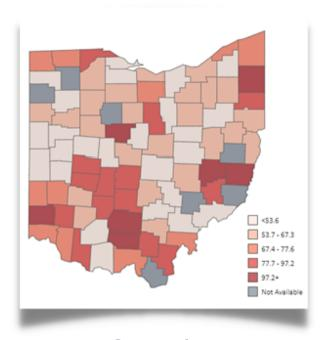


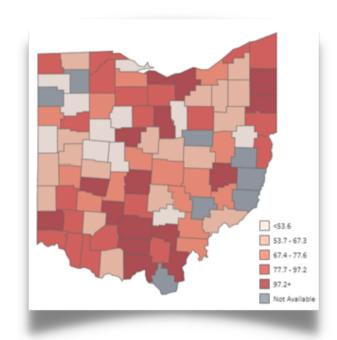
These data were provided by the Ohio Department of Health. The Department specifically disclaims responsibility for any analyses, interpretations or conclusions.

EMERGENCY DEPARTMENT VISITS FOR SUSPECTED DRUG OVERDOSE RATES PER 10,000 VISITS BY QUARTER

*Q2 not available for comparison due to overall decrease seen across the county in ED visits (COVID-19 related).

*Data Source: EpiCenter- Syndromic Surveillance System; analysis by ODH Violence and Injury Prevention Section. https://odh.ohio.gov/wps/portal/gov/odh/know-our-programs/violence-injury-prevention-program/Suspected-OD-Dashboard2





Quarter 1 Quarter 3

IN 2020, THE HEALTH DISTRICT:





Distributed 22 individual Project DAWN kits



Trained 17 individuals in Project DAWN opioid education & naloxone distribution



Distributed **228** first responder kits to law enforcement & security personnel